

# Development of a Sustainable Polyculture Technique Using Asian Watergrass as Fish Feed in the Southern Coastal Region of Bangladesh

# Md. Moazzem Hossain<sup>1, 2</sup>, Md. Shahjahan<sup>1</sup>, Md. Hafijur Rahman<sup>2</sup>, Saleha Khan<sup>1</sup>, Newton Saha<sup>2,\*</sup>

<sup>1</sup>Laboratory of Fish Ecophysiology, Department of Fisheries Management, Bangladesh Agricultural University, Mymensingh 2202, Bangladesh

<sup>2</sup>Department of Fisheries Management, Patuakhali Science and Technology University, Dumki, Patuakhali 8602, Bangladesh

#### How to Cite

Hossain, M.M., Shahjahan, M. Rahman, H.M., Khan, S., Saha, N. (2024). Development of a Sustainable Polyculture Technique Using Asian Watergrass as Fish Feed in the Southern Coastal Region of Bangladesh. *Aquaculture Studies*, *24(4)*, *AQUAST1309*. http://doi.org/10.4194/AQUAST1309

#### **Article History**

Received 3 December 2022 Accepted 19 July 2023 First Online 09 August 2023

# **Corresponding Author**

Tel.: +8801783687499 E-mail: newtonsaha@pstu.ac.bd

#### **Keywords**

Coastal wetlands Aquaculture Compatible species combination; Asian watergrass Fish production

#### Abstract

Globally, the quality and high cost of fish feed are vital issues for the development of sustainable aquaculture and food security. Present study was investigated in 4 treatments to find out the compatible species combination for polyculture using Asian watergrass as natural feed for fish in the tidally flooded coastal wetlands for a period of 6 months. Grass carp, common carp, tilapia, mrigal and silver barb were stocked in different species combination with an identical density of 12500 fish ha<sup>-1</sup>. In all treatments, grass carp and common carp were commonly stocked but other 3 species were disparate to stock among the treatments. Important water quality parameters were monitored those were suitable and acceptable range for aquaculture. The survival of fishes varied from 66.7±8.3 to 91.2±2.9% irrespective of fish species. The total fish production was found significantly higher (p<0.05), 5579.04±238.74 kg ha<sup>-1</sup> in T<sub>3</sub> followed by 4582.21±200.01 kg ha<sup>-1</sup> in T<sub>2</sub>, 4571.52±189.78 kg ha<sup>-1</sup> in T<sub>4</sub> and 4448.37±247.26 kg ha-1 in T1 respectively. The results demonstrate that the combination of grass carp, common carp, tilapia, and silver barb in  $T_{\rm 3}$  was ideal compatible species for polyculture in coastal wetlands. This technique should be applied in haor, baor, beel, canals, and other water-logged areas pervaded by climate changes.

#### Introduction

Aquaculture has grown faster in comparison with some other important food industries in the world, and its expansion has been planned to meet the increased global fish demand conserving the stocks of natural fishes (FAO, 2018). Inland open water fish production in Bangladesh has gradually been decreased, and at the same time, aquaculture production sectors have been diversified, expanded, and increased utilizing advanced technology. According to Belton et al. (2011), natural open water fish production in Bangladesh has been decreased due to a diversity of causes such as environmental degradation, habitat loss, urbanization, pollution, and overexploitation. DoF (2020) estimates that Bangladesh produced 4.4 million metric tons of fish overall, of which 56.76% came from aquaculture. Indian major carps, exotic carps (mainly grass carp and common carp), silver barb, tilapia and pangas are the main polyculture species in Bangladesh. With a hidden aim to fulfill the demand, the production of farmed fish has gradually been increased to about 2.95 times from 2000 onwards and the average annual growth rate of fish production during three years prior to 2018 is 5.10% (DoF, 2018).

Currently, the price of fish feed is being increased due to the increase of the fishmeal price all over the world. FAO (2020) mentioned about the increase of price of fish meal and fish oil throughout the world due to the decline of world capture fisheries. On the other hand, the reduction of the environmental impact from aquaculture is a prime issue to produce quantity and quality fish through improving culture systems (Robinson et al., 2018). Accordingly, using substitute plant protein components for fish meal is crucial for the sustainable growth of aquaculture (Olukayode & Emmanuel, 2012; Daniel, 2018). Moreover, aquatic plants are a crucial source of fish food, and they also help to enhance water quality and treat aquaculture waste (Sipauba-Tavares et al., 2002; Henry-Silva & Camargo, 2006; Ferdoushi et al., 2008; Carlozzi & Padovani, 2016).

The Asian watergrass (Hygroryza aristata) is an important aquatic plant that naturally grows in all the freshwater bodies and vigorously grows in the tidally flooded coastal wetlands of Bangladesh Hossain et al., 2020a). Bangladesh's coastline region covers 47201 sq km of land, or around 32% of the nation's overall area (Islam, 2004). The Coastal Zone Policy (CZPo, 2005) of the Government of Bangladesh states that 19 of the country's 64 districts—covering a total of 147 upazilas (sub districts)—are in the coastal zone. The coastal wetlands become flooded twice daily during high tide throughout the year. Fish polyculture can be practiced in the tidally flooded low-lying coastal wetlands where Asian watergrass thrives year-round (Hossain et al., 2020a). The important encouraging aspect in the coastal wetlands of Bangladesh is the regular exchange of water by the tidal action that helps in maintaining the water quality for good farming practices. In addition to actively promoting and maintaining food webs and ecosystem services in freshwater habitats, aquatic plants have the capacity to enhance water quality by absorbing nutrients through their efficient root systems (Lesiv et al., 2020). In addition, H. aristata contains requisite amount of protein, lipid and carbohydrate and whole body of the grass is very soft and preferred food of grass carp that has been used as natural feed for fishes in polyculture (Hossain et al., 2020b). Hossain et al. (2021) reported that the leaf of Asian watergrass contains 17.49±0.21% crude protein, 2.15±0.02% lipid and 50.96±0.65% carbohydrate. Pipalova (2006) reported that the grass carp favors filamentous algae, duckweeds, and soft-tissue aquatic plants and eats all sections of these plants. Once more, common carp is an omnivorous bottom-dwelling fish that relies heavily on grass carp's decomposing floral matter and benthic animals to thrive. Mrigal is also a bottom dweller fish and prefers feed on detritus and benthic fauna. Since, the silver barb mostly consumes aquatic plants, grasses, and algae, it can tolerate a variety of environmental conditions and grows well on low-protein diets (Srisuwantach, 1981; Bentsen et al., 1996). Tilapia can be a good species for polyculture with grass carp employing Asian watergrass as natural feed for fish, according to our past study findings and published studies. Therefore, grass carp, common carp, mrigal, silver barb and tilapia may be a compatible species combination for polyculture using Asian watergrass as feed.

Polyculture is one of the most important culture techniques among different technologies of fish culture. The importance of polyculture for increasing the fish production is well documented (Azim & Wahab, 2003; Asadujjaman & Hossain, 2016). A compatible combination of species with diversified feeding habit should be included column feeders to benthic feeders as well as omnivorous to macro-vegetation feeding fish species. Selection of suitable fish species in polyculture is therefore very important. In this system fast growing well-matched species of diverse feeding behavior are stocked in different proportions in the same water body (Rohmana et al., 2015) allowing farmers to get higher profits (Li & Dong, 2000). The system has been practiced with different species in the water body occupying different niches with their harmonizing feeding habits, utilizing all the natural food available in that water body for increasing the fish production (Wahab et al., 2001; Alam et al., 2001). In a practical polyculture system, the species combination increases synergistic effects, decreases antagonistic fish-fish and fish-environment association, and improves growth and production results (Haque et al., 2015). According to Barcellos et al. (2012), in polyculture systems a proper combination of ecologically different species at adequate densities will utilize the available resources efficiently, maximize the synergistic fish-fish and fish-environment relationships and minimize the antagonistic ones. Additionally, it is one of the most crucial culture techniques in the aquaculture industry to generate the highest output using readily accessible feeds at the lowest possible cost. Polyculture may be more cost effective if we can maximize the utilization of available natural foods. Therefore, the aim of this study is to find out the compatible species combination to develop a sustainable polyculture technique using Asian watergrass as natural feed of fishes in the southern coastal area of Bangladesh.

#### **Materials and Methods**

#### **Study Area**

The research was carried out in the natural condition of coastal wetlands in Bisharkandi union of Banaripara upazila (sub district) under Barishal District (latitude 22°47′ to 22°53′ north and longitude 90°00′ to 90°05′ east) for a period of 6 months from May to October (Figure 1). The tidally flooded low-lying wetlands in this area are ideal for growing Asian watergrass.

#### **Preparation of the Experimental Plots**

For conducting this research, four treatments each with three replications were set up in the tidally flooded

coastal wetlands (Figure 2). In the experimental area, the two lateral sides were previously closed by 1.5 m high dykes (locally called kandi). Because of this, the selected area was around 0.4-0.5 m deeper than the nearby wetlands. At the beginning of the work, the dykes' heights were raised. The excavated bottom soil of the experimental area was utilized to raise the dykes. The other two sides were kept open in such a way that allowed natural tidal flow of water into the experimental site, but not the fish. In doing this, the open two sides of all six selected areas were closed using mats made of bamboo splits and small mesh sized knotless net (mesh size: 0.5 cm) (Figure 2). Tidal water could pass through the mats regularly exchanging water with the experimental area, but not the fish. Subsequently, the selected areas were divided into 2 equal sized experimental plots (each plot: 10 m × 6 m, 60 m<sup>2</sup>) to make12 plots (Figure 2) that were randomly selected for experiments. Asian watergrass was planted on the bottom soil in each experimental plot in the middle of January and grown as fish feed before three and a half months of fish stocking. The homogeneity of the growth and production of Asian watergrass was confirmed in each plot of all treatments before stocking of fish.

#### **Asian Watergrass Plantation**

At the beginning of the work, the unnecessary weeds were removed from the experimental area. Then, on the bottom soil of each treatment, Asian watergrass was planted, covering roughly 80% of the area following Hossain et al. (2020b).

#### **Fish Stocking**

On 01 May, after three and a half months of the Asian watergrass plantation, healthy fingerlings of grass carp (*Ctenopharyngodon idella*), common carp (*Cyprinus carpio*), mrigal (*Cirrhinus cirrhosus*), silver barb (*Barbonymus gonionotus*) and tilapia (*Oreochromis niloticus*) were stocked in different species combination. Commonly grass carp and common carp were stocked in all treatments, but other species (tilapia, mrigal and silver barb) were disparate to stock among the

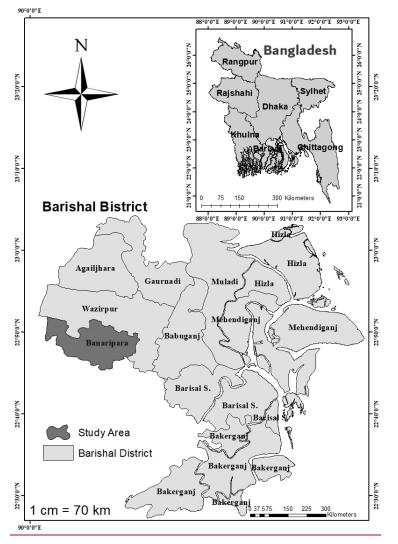


Figure 1. Map of Bangladesh showing the study area. The paste color indicates the Asian watergrass growing zone and red color indicate the experimental site in the coastal region of Bangladesh

treatments. The stocking densities were similar in all treatments (75 fish per 60 m<sup>2</sup>; 12500 fish ha<sup>-1</sup>), but the species combinations were different (in treatment one, T<sub>1</sub>: grass carp 53, common carp 7, tilapia 8, mrigal 7; in treatment two, T<sub>2</sub>: grass carp 53, common carp 7, silver barb 8, mrigal 7; in treatment three, T<sub>3</sub>: grass carp 53, common carp 7, tilapia 8, silver barb 7; and in treatment four, T<sub>4</sub>: grass carp 53, common carp 5, tilapia 7, mrigal 5 and silver barb 5). Before stocking of fish, the initial weight of 20% of grass carp and 50% of other species in each treatment weighed using a digital weighing balance (model: M-ACS015G/C).

#### **Monitoring of Water Quality Parameters**

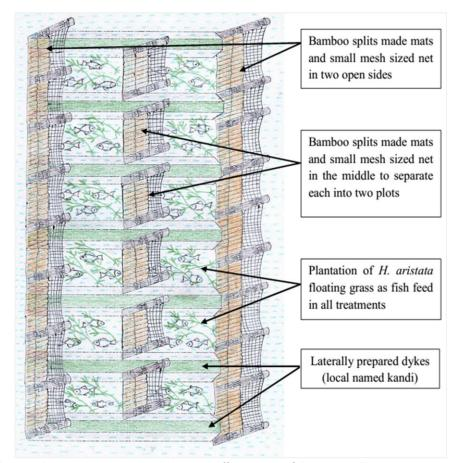
The water quality parameters such as water temperature ( $^{\circ}C$ ), transparency (cm), dissolved oxygen (mg L<sup>-1</sup>), pH and salinity (‰) were measured at monthly interval by using a thermometer, a Secchi disk, a portable DO meter (DO-5509, AF.11581, Taiwan), a portable pH meter (pHep, HANNA Instruments, Romania) and a portable digital refractometer (Brix HI 96801), respectively. Water samples were collected from each treatment in plastic bottles to determine the total alkalinity (mg L<sup>-1</sup>), ammonia (mg L<sup>-1</sup>), nitratenitrogen (mg L<sup>-1</sup>), nitrite-nitrogen (mg L<sup>-1</sup>) and phosphate-phosphorus (mg L<sup>-1</sup>). By employing a titrimetric technique with a 0.02N H<sub>2</sub>SO<sub>4</sub> titrant and methyl orange indicator, the total alkalinity was determined. The ammonia, nitrate-nitrogen, nitritenitrogen, and phosphate-phosphorus were measured using a spectrophotometer (DR 1900, HACH, USA). Mineral stabilizer, polyvinyl alcohol dispersing agent and nessler reagent were employed to measure ammonia. NitraVer®6 nitrate reagent, NitriVer®3 nitrite reagent and PhosVer®3 phosphate reagent were used for the determination of nitrate-nitrogen, nitrite-nitrogen, and phosphate-phosphorus, respectively.

#### Harvesting of Fish

At the end of the experiment in October, all the stocked fishes were harvested. The harvested fishes of each species were counted and weighed separately for each treatment. Thereafter, the growth performance (final weight, weight gain, specific growth rate), survival and the total production were calculated by using the following formulae:

(a) Weight gain = Final weight (g) – Initial weight (g)

Specific growth rate (% body weight day<sup>-1</sup>) =
(b) [{ln (final weight) - ln (initial weight)} /culture period (days)] × 100 (Brown 1957)



**Figure 2.** Sketch diagram showing the experimental plots and different parts of the system. The experiment was randomly selected under four treatments each with three replications. The Asian watergrass was planted before three and a half months of fish stocking and grown on the bottom soil as fish feed in all treatments.

- (c) Survival (%) = [No. of harvested fishes/Initial no. of stocked fish] ×100
- Production (kg ha<sup>-1</sup>) = [{No. of total harvested
   (d) fishes × average individual weight of fish (g) / cultured area} × 10000] /1000.

#### Data Analysis

Values of all the measured variables have been revealed as mean±SD. The data of growth performance and water quality parameters were analyzed following a one-way analysis of variance (ANOVA). Following Duncan's Multiple Range Test (DMRT), the paired comparison was made. All data groups underwent normality and homogeneity of variance testing prior to statistical analysis. Significance was assigned at the 5% level (P<0.05). Statistical analyses were performed using PASW statistics 20.0 software (IBM SPSS Statistics, IBM, Chicago, USA).

# Results

# Water Quality Parameters

The measured water quality parameters did not show any significant variation among the treatment (Table 1). During the study period the water temperature ranged from 29.0-32.9°C, dissolved oxygen from 5.1-5.8 mg L<sup>-1</sup> and pH from 7.0-7.9. The salinity of water was 1.0 ‰ throughout the study period. The total alkalinity was found reasonably high (104-188 mg L<sup>-1</sup>) in all treatments. Low levels of nitrate-nitrogen (0.03-0.09 mg L<sup>-1</sup>), nitrite-nitrogen (0.003-0.014 mg L<sup>-1</sup>), phosphatephosphorus (0.12-0.67 mg L<sup>-1</sup>) and ammonia (0.01-0.13 mg L<sup>-1</sup>) were observed (Table 1) throughout the study period.

# **Growth Performance**

The growth performance, survival, and total production of the cultured fishes in four different treatments are displayed in Table 2, 3 and Figure 3-8. The growth performance (final weight, weight gain and SGR) of grass carp, common carp, silver barb and tilapia were found to be significantly higher (P<0.05) in  $T_3$ followed by  $T_2$  (no tilapia),  $T_4$ , and  $T_1$  (no silver barb), respectively. The mrigal showed higher growth performance in T<sub>1</sub> followed by T<sub>2</sub> and T<sub>4</sub> (Table 3). The survival rates were varied from 66.7±8.3 to 91.2±2.9% irrespective of fish species. The highest survival was found in grass carp (91.2±2.9%) followed by tilapia (83.3±7.2%), common carp (81.0±8.3%), silver barb (81.0±8.3%) and mrigal (80.0±20.0%) in different treatments (Table 3). The productions of grass carp, common carp, tilapia, and silver barb were found to be significantly higher (P<0.05) in T<sub>3</sub> in comparison with other 3 treatments (Table 3, Figure 4, 5, 7, 8). But, the production of mrigal was found to be higher in T<sub>2</sub> followed by  $T_1$  and  $T_4$  (Table 3; Figure 6). The total production of all species was found significantly higher (P<0.05) in T<sub>3</sub> followed by T<sub>2</sub>, T<sub>4</sub> and T<sub>1</sub> respectively, but in T<sub>1</sub>, T<sub>2</sub> and T<sub>4</sub> did not show any significant difference among themselves (Figure 3).

# Discussion

In contrast to other fish species that rely on them, grass carp were introduced to consume the grass directly for nutrients and to develop like cattle, fertilizing the system by discharging excrement and enhancing other natural feeds like plankton and benthic invertebrates. Accordingly, the common carp and mrigal were stocked to feed the defecated materials of grass carp, detritus and the benthic food organisms of the

 Table 1. Water quality parameters (mean±SD, n= 18) in four different treatments.

Parameters	Treatments					
	T_1	T <sub>2</sub>	T <sub>3</sub>	T <sub>4</sub>		
Water temperature (°C)	31.0±1.0	30.9±1.2	31.0±1.2	31.0±1.1		
	(29.3-32.5)	(29.0-32.9)	(29.0-32.8)	(29.3-32.9)		
Transparency (cm)	44.1±5.7	44.2±6.5	43.3±5.3	43.6±5.6		
	(31.0-53.0)	(30.0-53.0)	(31.0-51.0)	(32.0-52.0)		
Dissolved oxygen (mg L <sup>-1</sup> )	5.5±0.16	5.6±0.19	5.6±0.30	5.5±0.17		
	(5.2-5.8)	(5.1-5.8)	(5.2-5.7)	(5.2-5.8)		
рН	7.4±0.24	7.4±0.22	7.4±0.26	7.4±0.21		
	(7.1-7.8)	(7.1-7.8)	(7.0-7.9)	(7.1-7.8)		
Salinity (‰)	1.0±0.0	1.0±0.0	1.0±0.0	1.0±0.0		
Total alkalinity (mg L <sup>-1</sup> )	129.5±20.0	128.1±22.4	126.1±18.1	126.9±20.4		
	(108.0-178.0)	(108.0-188.0)	(108.0-178.0)	(104.0-182.0)		
Ammonia (mg L <sup>-1</sup> )	0.07±0.03	0.08±0.03	0.08±0.03	0.08±0.03		
	(0.03-0.13)	(0.01-0.13)	(0.04-0.13)	(0.04-0.13)		
Nitrate-nitrogen (mg L <sup>-1</sup> )	0.06±0.01	0.06±0.02	0.05±0.01	0.05±0.02		
	(0.04-0.08)	(0.03-0.09)	(0.04-0.08)	(0.03-0.09)		
Nitrite-nitrogen (mg L <sup>-1</sup> )	0.007±0.003	0.008±0.003	0.007±0.002	0.007±0.002		
	(0.004-0.014)	(0.004-0.014)	(0.004-0.013)	(0.003-0.011)		
Phosphate-phosphorous (mg L <sup>-1</sup> )	0.24±0.07	0.24±0.07	0.24±0.11	0.24±0.13		
	(0.16-0.41)	(0.17-0.41)	(0.16-0.55)	(0.12-0.67)		

SD: Standard deviation, n: Number, C: Celsius, cm: Centimeter, : Parts per thousand, mg: Milligram, L: Liter, and T: Treatment. Values within the parenthesis indicate the range.

bottom mud. The silver barb was stocked to grow eating available plankton and root of the grass. Additionally, omnivorous tilapia were supplied for growth, fed on grass, different kinds of plankton, and other naturally occurring items.

In this study, all the observed water quality parameters were found suitable and within the suitable range for fish culture (Kirkagac & Demir, 2004; Jena et al., 2007; Rahman et al., 2012; Mamun & Mahamud, 2014; Haque et al., 2015; Hossain et al., 2020b). The monthly deviations were found in all observed water quality parameters except salinity due to the seasonal changes. Throughout the study period 1.0 ‰ salinity was found in all treatments that supported by Hossain et al. (2020a,b). Throughout the research period, the water temperature was observed reasonably higher (29.0-32.9°C) which might be suitable for the higher growth of both the grass and the fish. Sun & Chen (2014), reported that fish growth, food consumption and energy utilization increased with increasing water temperature at 27.0-33.0°C. Comparatively low levels of nitrate-nitrogen, nitrite-nitrogen, phosphatephosphorus, and ammonia were recorded in all treatments those might be due to the exchange of water daily by tidal action into the experimental site (Hossain et al. 2020a,b). Additionally, the present study found that the polyculture was appropriate for all of the measured water quality parameters, which is validated by several other authors (Kirkagac & Demir, 2004; Haque et al., 2015; Chowdhury & Hasan, 2015; Hossain et al., 2020a).

The growth performance, survival and total production of grass carp were found highest in  $T_3$  followed by  $T_2$ ,  $T_4$  and  $T_1$ , respectively which indicate that species combination in  $T_3$  with grass carp were compatible compared to other three treatments. Although, the growth and production performance of grass carp of all treatments were satisfactory and encouraging considering the feed. The feed of grass carp was Asian watergrass that contains requisite amount of protein 17.49±0.21% in leaves and 12.17±0.65% in roots and higher carbohydrate 50.96±0.65% in leaves and 56.97±0.97% in roots (Hossain et al., 2021), and the entire body of the grass is very soft and ideal food of this fish. According to Pipalova (2006), the grass carp favors filamentous algae, duckweed, and soft tissue of aquatic

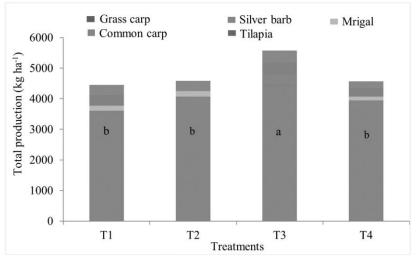
 Table 2. Total biomass production (kg ha<sup>-1</sup>) in each treatment in four different treatments.

Treatments	Plots	Species wise production (kg ha <sup>-1</sup> 6 months <sup>-1</sup> )	Total production Average production (kg ha <sup>-1</sup> 6 months <sup>-1</sup> ) (kg ha <sup>-1</sup> 6 months <sup>-1</sup> )	
Treatment one (T <sub>1</sub> )	T1R1	(Grass carp:3426.38; Common carp: 309.17; Tilapia:380; Mrigal:166)	4281.55	
	T1R2	(Grass carp:3885.60; Common carp: 358.67; Tilapia:329; Mrigal:159.17)	4732.44	4448.36±247.26
	T1R3	(Grass carp:3520; Common carp: 294.17; Tilapia:359.72; Mrigal:157.22)	4331.11	
Treatment T	T2R1	(Grass carp:3690; Common carp: 321.39; Silver barb:282.78; Mrigal:196)	4490.17	
	T2R2	(Grass carp:4012.28; Common carp: 368; Silver barb:272.22; Mrigal:159.17)	4811.67	4582.21±200.01
	T2R3	(Grass carp:3619.73; Common carp: 319.72; Silver barb:339.33; Mrigal:166)	4444.78	
Treatment T	T3R1	(Grass carp:4711.67; Common carp: 432; Silver barb:296.39; Tilapia:413.78)	5853.84	
	T3R2	(Grass carp: 4251.93; Common carp: 391.33; Silver barb:356.67; Tilapia:422.72)	5422.65	5579.04±38.74
	T3R3	(Grass carp:4403.20; Common carp: 326.11; Silver barb:365; Tilapia:366.33)	5460.64	
Treatment one (T <sub>4</sub> )	T4R1	(Grass carp:3518.90; Common carp: 185.33; Silver barb:223.78; Tilapia:301.39; Mrigal:123.56)	4352.96	
	T4R2	(Grass carp:3885.60; Common carp: 240.67; Silver barb:237.78; Tilapia:237.56; Mrigal:93)	4694.61	4571.51±189.78
	T4R3	(Grass carp:3793.47; Common carp: 246.44; Silver barb:170.67; Tilapia:305.83; Mrigal:150.56)	4666.97	
-				

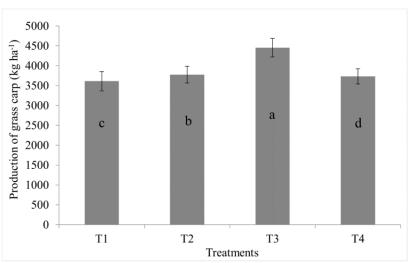
Kg: Kilogram, T: Treatment, R: Replication, and ha: hectare

Species	Treatment	Initial	Final	Weight	SGR (% day <sup>-1</sup> )	Survival (%)	Production
		weight (g)	weight (g)	gain (g)			(kg ha⁻¹ 6 month⁻¹)
Grass carp	T <sub>1</sub>	52.7±6.7	481.3±58.7 <sup>b</sup>	428.5±59.5 <sup>b</sup>	1.45±.12 <sup>b</sup>	84.9±5.0	3610.7±242.7 <sup>b</sup>
	T <sub>2</sub>	52.7±6.0	492.3±44.0 <sup>b</sup>	439.6±44.1 <sup>b</sup>	1.46±0.10 <sup>b</sup>	86.8±5.0	3774.0±209.3 <sup>b</sup>
	T <sub>3</sub>	53.2±7.2	552.9±79.7 ª	499.7±79.7 <sup>a</sup>	1.53±0.13ª	91.2±2.9	4455.6±234.3ª
	T <sub>4</sub>	53.1±8.4	494.4±50.9 <sup>b</sup>	441.3±51.1 <sup>b</sup>	1.46±0.12 <sup>b</sup>	85.5±5.8	3732.7±190.8 <sup>b</sup>
Common carp	T <sub>1</sub>	34.1±7.4	360.9±24.6 <sup>b</sup>	326.8±28.0 <sup>b</sup>	1.55±.14	76.2±8.3	320.7±33.8 <sup>a</sup>
	T <sub>2</sub>	32.3±8.5	379.1±14.8 <sup>ab</sup>	346.8±17.3 <sup>ab</sup>	1.63±0.16	76.2±8.3	336.4±27.4ª
	T <sub>3</sub>	31.7±5.6	404.9±46.2 <sup>a</sup>	373.2±46.9 °	1.67±0.15	81.0±8.3	383.2±53.4 <sup>a</sup>
	<b>T</b> 4	29.1±4.7	367.1±29.5 <sup>b</sup>	338.0±32.7 <sup>b</sup>	1.66±0.15	73.3±11.6	224.2±33.7 <sup>b</sup>
Mrigal	T <sub>1</sub>	20.8±2.8	188.0±14.3	167.2±14.5	1.44±0.10	76.2±8.3	160.8±4.6 <sup>a</sup>
	T <sub>2</sub>	21.6±3.7	184.3±24.6	162.8±25.6	1.40±0.15	70.8±7.2	173.7±19.6ª
	T <sub>3</sub>	-	-	-	-	-	-
	<b>T</b> 4	22.4±3.7	184.0±20.0	161.6±22.8	1.38±0.17	80.0±20.0	122.4±28.8 <sup>b</sup>
Silver barb	T <sub>1</sub>	-	-	-	-	-	-
	T <sub>2</sub>	10.9±1.6	335.1±21.3	324.2±21.4	2.25±0.11	76.2±8.3	298.1±36.1ª
	T <sub>3</sub>	11.3±1.9	359.1±43.8	347.8±45.5	2.26±0.19	81.0±8.3	339.4±37.4 <sup>a</sup>
	<b>T</b> 4	11.0±1.8	344.6±49.5	333.6±49.6	2.25±0.15	73.3±11.6	210.8±35.4 <sup>b</sup>
Tilapia	$T_1$	31.6±3.7	324.0±38.6 <sup>b</sup>	292.4±38.6 <sup>b</sup>	1.52±0.10	83.3±7.2ª	356.2±25.7ª
	T <sub>2</sub>	-	-	-	-	-	-
	T <sub>3</sub>	34.9±7.4	361.1±30.7 <sup>a</sup>	326.2±27.6 <sup>ab</sup>	1.54±0.13	79.2±7.2 <sup>a</sup>	400.9±30.3ª
	T <sub>4</sub>	32.6±6.8	361.7±49.8 <sup>a</sup>	329.1±39.8 <sup>a</sup>	1.58±0.16	66.7±8.3 <sup>b</sup>	281.6±38.2 <sup>b</sup>

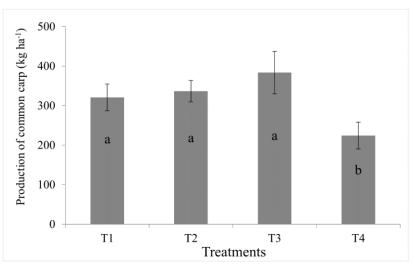
SD: Standard deviation, SGR: Specific growth rate, g: Gram, kg: Kilogram, %: Percentage, ha: Hectare. Figures in the same column of a particular fish species having the different superscripts in different treatments are significantly different (P<0.05)



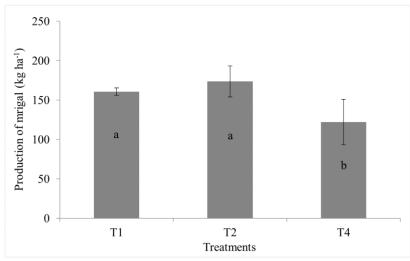
**Figure 3.** Total production performance (kg ha<sup>-1</sup>6 months<sup>-1</sup>) in four different treatments. Values accompanied by different letters are significantly different (P<0.05) among the treatments.



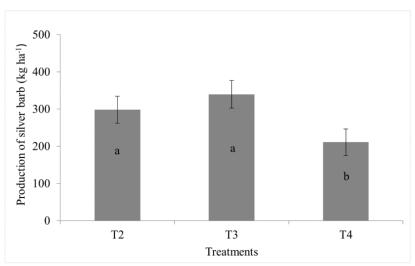
**Figure 4.** Production performance of grass carp (kg ha<sup>-1</sup>6 months<sup>-1</sup>) in four different treatments. Values accompanied by different letters are significantly different (P<0.05) among the treatments.



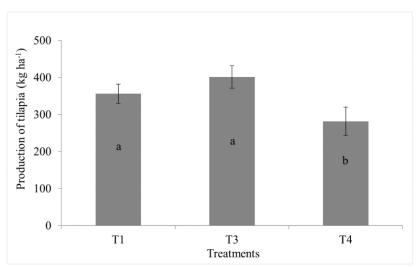
**Figure 5.** Production performance of common carp (kg ha<sup>-1</sup> 6 months<sup>-1</sup>) in four different treatments. Values accompanied by different letters are significantly different (P<0.05) among the treatments.



**Figure 6.** Production performance of mrigal (kg ha<sup>-1</sup> 6 months<sup>-1</sup>) in three different treatments. Values accompanied by different letters are significantly different (P<0.05) among the treatments.



**Figure 7.** Production performance of silver barb (kg ha<sup>-1</sup>6 months<sup>-1</sup>) in three different treatments. Values accompanied by different letters are significantly different (P<0.05) among the treatments.



**Figure 8.** Production performance of tilapia (kg ha<sup>-1</sup> 6 months<sup>-1</sup>) in three different treatments. Values accompanied by different letters are significantly different (P<0.05) among the treatments.

plants, and eats all portions of these plants. Highcarbohydrate feedstuffs can ideally be utilized to trigger the protein-sparing effect, making the feed more affordable (Hidalgo et al., 1993). Grass carp have herbivorous appetites and consume large quantities of higher aquatic plants and it can be cultured by providing fish edible leaves and whole soft plants either aquatic or terrestrial in the water body without costly artificial feeds (Halver & Hardy, 2002; Pillay, 2004). Fish may be fed on edible aquatic plants that naturally grow in bodies of water by converting them into feed (Edwards et al., 1992; Gavina, 1994). Dibble & Kovalenko (2009) reported that the submerged aquatic plants, algae, and pond weeds (Potamogeton spp.) are the regular food items eaten by grass carp. In China, the floating aquatic plant Hydrocharis dubia is harvested and grown as a rich source of nutrition for grass carp fingerlings (Hasan & Rina, 2009). Many authors reported the grass carp as a good species for aquaculture considering its fast growth and herbivorous feeding habit (Pipalova, 2006; Dibble & Kovalenko, 2009; Hossain et al., 2020a) that strongly supported our findings.

The bottom-dwelling omnivorous common carp mostly consumes benthic organisms and decomposing plant materials. Its growth is often influenced by the availability of benthic macro-invertebrates, the quality and quantity of additional feed that is provided, as well as the density of its own stock. Mrigal is also a bottom dweller fish and prefers to feed on detritus and benthic fauna. In the present study, the common carp and mrigal were stocked to feed the defecated materials of grass carp, detritus and the benthic food organisms of the bottom mud. The growth, survival and production performance of common carp were found more or less similar and satisfactory in all treatments except in T<sub>4</sub> considering the fish feed. The survival and production of common carp in T<sub>4</sub> were found comparatively low in comparison with other three treatments that might be due to that the species combination were not compatible in T<sub>4</sub>. On the other hand, the growth and production performance of mrigal were not satisfactory in comparison with the common carp among the treatments that might be due to the higher competition with common carp, and available detritus, defecated materials of grass carp and benthic food organisms those present were more preferred by common carp in comparison with mrigal. Besides, common carp fed the byproduct materials of grass carp provided from the system where Asian watergrass was used as natural feed, and those materials become detritus through microbial decomposition and settled down on the bottom mud (Hossain et al., 2020b). Most probably the by production and defecated materials of grass carp in this system were not preferred food by the mrigal, and for this reason the growth and production of mrigal were comparatively low in comparison with the common carp. Parameswaran et al. (1971) mentioned higher growth performance of common carp in comparison to Indian major carps having similar feeding habits. Common carp exposes exceptional growth rate, omnivorous feeding habit and easy adaptation to diversified feeds. The common carp was found as a suitable species in the polyculture system with grass carp using Asian watergrass as feed (Hossain et al., 2020b). Many studies reported that common carp cultured alone or in combination with other fish species provided high growth, production performance and economic benefit (Ibrahim, 2011; Noman et al., 2011; Abbas et al., 2014; Khan et al., 2016) that strongly supported our findings. Comparatively higher growth and production performance of common carp were found in T<sub>3</sub> in comparison with other three treatments indicated that the species combination was compatible in T<sub>3</sub> for polyculture using Asian watergrass as fish feed.

Silver barb introduction into native carp polyculture enhanced overall fish yield (Kohinoor et al., 1994; Wahab et al., 1995), and it is a suitable candidate for polyculture with carps and obtained suitable growth and production (Halim et al., 2018). Significantly higher (P<0.05) production of silver barb was found in  $T_3$  in comparison with  $T_2$  and  $T_4$  indicated that the species combination was compatible in T<sub>3</sub> for polyculture using Asian watergrass as feed in comparison with T<sub>2</sub> and T<sub>4</sub>. Silver barb is an herbivorous species and grows well on low protein diets, feeding mainly on aquatic plants, grasses, and algae, and can tolerate a wide range of environmental parameters (Srisuwantach, 1981: Bentsen et al., 1996). Due to its quick development, strong market demand, bright silvery appearance, year-round delicious taste, reproduction, and adaptation to a variety of cultural circumstances, silver barb has become a common species in popular culture (Hussain et al., 1989; Haque et al., 1998; Mollah et al., 2011; Halim et al. 2018). Gupta & Rab (1994) reported that the silver barb can survive and grow in brackish water having salinity as more as 7.0 ‰ and become to table size within three to four months. Many authors environmentally reported silver barb as an compassionate species and has no adverse effect on native and exotic species and it may be an excellent candidate for polyculture (Haque et al., 1998; Rahman et al., 2006; Mollah et al., 2011; Halim et al., 2018). Silver barb is considered to be a suitable species for inclusion in the widely practiced Indian major carp-based polyculture system without compromising the total production (Hague et al., 1998; Jena et al., 2007; Mollah et al., 2011), which encouraged us to select this species in polyculture using Asian watergrass as feed directly in the coastal wetlands of Bangladesh.

Tilapia has gained popularity as a commercial aquaculture species among different cultured fishes in Bangladesh and in many other tropical and sub-tropical countries in the world. It is the second important cultured fish in the world (FAO, 2018). Some characteristics of tilapia such as rapid growth, omnivorous feeding habit, excellent meat quality, resistance to diseases and the ability to feed on the lowest trophic level make it widely popular in the world (Pullin, 1988; Grassi et al., 2016). Since tilapia is extensively cultured in tropical and subtropical regions, it is expected that in a few decades, tilapia may become the main species of aquaculture in the world (Tacon et al., 2011). In the present study, the growth and production performance of tilapia were found higher in  $T_3$  followed by  $T_1$  and  $T_4$  indicated that the species combination was ideal and suitable in T<sub>3</sub>. The growth and production performance of tilapia in all treatments were reasonably good considering the feed. Hossain et al. (2020b) reported that tilapia can be a good species for polyculture with grass carp utilizing Asian watergrass as feed. Compared to many other fish species raised in captivity, tilapia can tolerate greater nutritional fiber and carbohydrate concentrations (El-Sayed & Teshima, 1992; Ogello et al., 2014). In natural condition tilapia consume large quantity of plant materials dominated by detritus, algae and the associated bacteria (Moriarty, 1973; Getachew, 1987; Diana et al., 1991 and Temesgen et al., 2022). In the present study, the utilization of Asian watergrass in natural condition as fish feed in polyculture is coherent with the findings of Santiago et al. (1988), Mbagwu & Adeniji (1988), Wahab et al. (2001), Uddin et al. (2007), Chowdhury et al. (2008) and Agbo et al. (2011), who used fresh duckweed as feed for tilapia and silver barb. Tilapia farmers may consider the alternative dietary sources because replacement of fishmeal in the supplemental diet of tilapia is experimentally proved and would be economic (Ogello et al., 2014), and our findings may provide valuable information for using aquatic plant directly as fish as well as in formulated feed.

Generally, in the aquaculture system, huge amount of feeds and fertilizers are used all over the world including Bangladesh and uneaten portion of applying feeds and biomass metabolic wastes release nutrients in water and sediments through microbial decomposition which create water body hyper-nutrified (Hossain et al., 2005). These excess nutrients in the water body create phytoplankton blooms and mass mortality occurred of cultured fish in some tropical countries. Asian watergrass is very interesting source of fish feed and it has capacity to improve the water quality by absorbing excess nutrients, with their effective root system. At the same time, they actively contribute to the promotion and maintenance of food webs and service in freshwater ecosystems (Scheffer & Jeppesen, 2007; Smith, 2011). Aquatic plants are very interesting source of fish feed and have positive effects for improvement of water quality and remediation of aquaculture effluents (Sipa uba-Tavares et al., 2002; Henry-Silva & Camargo, 2006; Carlozzi & Padovani, 2016). These two eco-services are beneficial for increasing the sustainability of small-scale fish farming all over the world. In the present study, the total fish production accumulating all species in each treatment was found significantly higher (P<0.05) 5579.04±238.74 kg ha<sup>-1</sup> in T<sub>3</sub> followed by 4582.21±200.01 kg ha<sup>-1</sup> in T<sub>2</sub>, 4571.52±189.78 kg ha<sup>-1</sup> in  $T_4$  and 4448.37±247.26 kg ha<sup>-1</sup> in  $T_1$  respectively that very encouraging using solely Asian watergrass as fish feed with the maintenance of water quality.

# Conclusion

Polyculture is very important in contrast of developing countries like Bangladesh to increase the fish production of the rural poor levels that contribute the blue economy of the country. Moreover, compatible fish species in polyculture is very important, which assemble the farmers more beneficial from their efforts and enhance their livelihood. Considering the fish feed cost, Asian watergrass utilization in the polyculture system is more practical to produce quality fish with the maintenance of friendly environment. The present findings indicate that the grass carp, common carp, silver barb and tilapia are the best combination in T<sub>3</sub> for obtaining maximum growth and production using Asian watergrass as natural feed for fishes. To improve the productivity, this technique should be developed in beels, canals, coastal ponds, baors, and other waterlogged areas affected by climate changes. More research on the use of this grass as fish feed ingredients to formulate commercial feed for other animals may enrich the feed industry.

#### **Ethical Statement**

Not applicable.

#### **Author Contribution**

Md. Moazzem Hossain: conceived, designed, performed the experiments, analyzed data, and wrote the manuscript.

Md. Shahjahan: assisted in the experimental design, edited the manuscript.

Md. Hafizur Rahman: assisted in data analysis and drafting the manuscript.

Saleha Khan: edited the manuscript.

Newton Saha: analyzed and interpreted the data; wrote the paper. All authors reviewed and approved the final manuscript.

# **Conflict of Interest**

The authors declare that they have no known competing financial or non-financial, professional or non-professional conflict that would have appeared to influence the work reported in this paper.

# Acknowledgements

The first author is awarded a PhD fellowship by the Bangabandhu Science and Technology Fellowship Trust which is gratefully acknowledged. We are also grateful to the farmers who allowed us to use their land in conducting the research work successfully.

# References

- Abbas, S., Ashraf, M., & Ahmed, I. (2014). Effect of fertilization and supplementary feeding on growth performance of *Labeo rohita, Catla catla* and *Cyprinus carpio. The Journal of Animal & Plant Sciences, 24*(1), 142-148.
- Agbo, N.W., Adjei-Boateng, D., & Jauncey, K. (2011). The potential of groundnut (*Arachis hypogaea* L.) byproducts as alternative protein sources in the diet of Nile tilapia (*Oreochromis niloticus*). Journal of Applied Aquaculture, 23(4), 367-378.

https://doi.org/10.1080/10454<u>F</u>438.2011.627780

- Alam, M.J., Jahan, D.A., Pramanik, W.A., & Hoq, M.E. (2001). Polyculture of freshwater prawn, *Macrobrachium rosenbergii*, De Man with carps: effects of prawn stocking density. *Bangladesh Journal of Fisheries Research*, 5(2), 135-144.
- Ali, S., & Kaviraj, A. (2018). Aquatic weed *Ipomoea aquatica* as feed ingredient for rearing Rohu, *Labeo rohita* (Hamilton). *Egyptian Journal of Aquatic Research, 44*(4), 321-325. https://doi.org/10.1016/j.ejar.2018.09.004
- Asadujjaman, M., & Hossain, M.A. (2016). Fish growth, yield and economics of conventional feed and weed based polyculture in ponds. *Journal of Fisheries*, 4(1), 353-360. https://doi.org/10.17017/j.fish.113
- Azim, M.E., & Wahab, M.A. (2003). Development of a duckweed-fed carp polyculture system in Bangladesh. *Aquaculture*, 18(1-4), 425-438. https://doi.org/10.1016/S0044-8486(03)00012-7.
- Barcellos, L.J.G., Quevedo, R. M., Kreutz, L.C., Ritter, F., Pandolfo, A., Hemkemeier, M., & Colla, L. (2012). Comparative Analysis of Different Fish Polyculture Systems. Journal of the World Aquaculture Society, 43(6):778-789.
- Beaune, D., Sellier, Y., Lambert, É., & Grandjean, F. (2017). The use of *Charas pp*. (Charales: Characeae) as abioindicator of physico-chemical habitat suitability for an endangered crayfish *Austropotamobius pallipes* in lentic waters. *Aquatic Conservation: Marine and Freshwater Ecosystem*, 28(2): 506-511.
  - https://doi.org/10.1002/aqc.2847
- Belton, B., Karim, M., Thilsted, S., Jahan, K.M.E., Collis, B., & Phillips, M. (2011). Review of aquaculture and fish consumption in Bangladesh. In: Studies and Reviews. The World Fish Center, p. 71.

https://digitalarchive.worldfishcenter.org/bitstream/ha ndle/20.500.12348/1162/WF\_2970.pdf?sequence1=

- Bentsen, H.B., Gjedrem, T., & Hao, N.V. (1996). Breeding plan for silver barb (*Puntius gonionotus*) in Vietnam: individual (mass) selection to improve growth rate. *International Network on Genetics in Aquaculture (INGA)* 3, 1-12.
- Brown, M.E. (1957). Experimental studies on growth. In: The physiology of fishes. Brown M.E. (ed.), Vol. 1, Academic Press, New York. pp. 361-400. https://doi.org/10.12691/ajfst-1-4-4.
- Carlozzi, P., & Padovani, G. (2016). The aquatic fern *Azolla* as a natural plant-factory for ammonia removal from fishbreeding fresh wastewater. *Environmental Science and Pollution Research, 23*, 8749-8755.

https://doi.org/10.1007/s11356-016-6120-8

Chowdhury, M.M.R., Shahjahan, M., Rahman, M.S., & Islam, M.S. (2008). Duckweed (*Lemna minor*) as supplementary feed in monoculture of Nile tilapia, *Oreochromis niloticus. Journal of Fisheries and Aquatic Science*, 3, 5459. https://doi.org/10.3923/jfas.2008.54.59

- Chowdhury, A., & Hasan, M.K. (2015). Growth performance of Indian major carps on different feed regimes with cost– benefit analysis. Proceedings of the Third International Conference on Advances in Applied Science and Environmental Engineering-ASEE, 76-80.
- CZPo, 2005. Coastal zone policy, ministry of water resources, Government of the People's Republic of Bangladesh, Dhaka.
- Daniel, N. (2018). A review on replacing fish meal in aqua feeds using plant protein sources. *International Journal of Fisheries and Aquatic Studies, 6*(2), 164-179.
- Diana, J.S., Lin, C.K., & Schneeberger, P.J. (1991). Relationships among nutrient inputs, water nutrient concentrations, primary production, and yield of *Oreochromis niloticus* in ponds. *Aquaculture 92*, 323-341.

https://doi.org/10.1016/0044-8486(91)90038-9

- Dibble, E.D., & Kovalenko, K. (2009). Ecological impact of grass carp: A review of the available data. *Journal of Aquatic Plant Management, 47*, 1-15.
- DOF (Department of Fisheries), 2018. *Matsha Pakkah Shankalan*. Department of Fisheries, Government of the People's Republic of Bangladesh, Dhaka, Bangladesh.
- DOF (Department of Fisheries), 2020. *Matsha Pakkah Shankalan*. Department of Fisheries, Government of the People's Republic of Bangladesh, Dhaka, Bangladesh.
- Edwards, P., Hassan, M.S., Chao, C.H., & Pacharaprakiti, C. (1992). Cultivation of duckweeds in septage-loaded earthen ponds. *Bioresource Technology*, 40(2), 109-117. https://doi.org/10.1016/0960-8524(92)90195-4
- El-Sayed, A.F.M., & Teshima, S. (1992). Protein and energy requirement of Nile tilapia *Oreochromis niloticus* fry. *Aquaculture 103*, 55-63.
- FAO (Food and Agriculture Organization), 2018. The State of World Fisheries and Aquaculture 2018- meeting the sustainable development goals. Rome.
- FAO (Food and Agriculture Organization), 2020. The State of World Fisheries and Aquaculture 2020. Sustainability in action. Rome.
- Ferdoushi, Z., Haque, F., Khan, S., & Haque, M.M. (2008). The effects of two aquatic floating macrophytes (*Lemna* and *Azolla*) as biofilters of nitrogen and phosphate in fishponds. *Turkish Journal of Fisheries and Aquatic Sciences*, *8*, 253-258.
- Gavina, L.D. (1994). Pig-duck-fish-azolla integration in La Union, Philippines. Naga, the *ICLARM Quarterly 17*(2), 18-20.
- Getachew, T. (1987). A study of an herbivorous fish, *Oreochromis niloticus* L., diet and its quality in two Ethiopi an Rift valley Lakes, Awasa and Zwai. *Journal of Fish Biology*, *30*, 439-449.

https://doi.org/10.1111/j.1095-8649.1987.tb05767.x

Grassi, T.L.M., Santo, E.E.F., Marcos, S.M.T., Cavazzana, J.F., Oliveira, D.L., Bossolani, I.L.C., & Ponsano, E.H.G. (2016). Bacterial pigment for Nile tilapia feeding. *Aquaculture International*, 24, 647-660.

https://doi.org/10.1007/s10499-015-9955-y

- Gupta, M.V., & Rab, M.A. (1994). Adoption and economies of sliver barb (*Puntius gonionotus*) culture in seasonal water in Bangladesh. ICLARM Technical Report 41. Manila, Philippines, pp. 71-75.
- Halim, K.M.A., Rahman, M.S., Bhowmik, D., Ali, A., Hossain, F., Rahman, M.M., Shanta, S.M., & Rahman, M.R. (2018).
   Studies on the growth performance of carps with silver barb (*Barbonymus gonionotus*) in polyculture system.

International Journal of Fisheries and Aquatic Studies, 6(6), 348-353.

- Halver, J.E., & Hardy, R.W. (2002). Fish Nutrition. 3<sup>rd</sup> ed. Academic Press. p. 824.
- Haque, M.R., Islam, M.A., Rahman, M.M., Shirin, M.F., Wahab, M.A., & Azim, M.E. (2015). Effects of C/N ratio and periphyton substrates on pond ecology and production performance in giant freshwater prawn *Macrobrachium rosenbergii* (De Man, 1879) and tilapia *Oreochromis niloticus* (Linnaeus, 1758) polyculture system. *Aquaculture Research, 46*, 1139-1155. https://doi.org/10.1111/are.12270
- Haque, M.S., Wahab, M.A., Wahid, M., & Haq, M.S. (1998). Impacts of Thai silver barb (*Puntius gonionotus*, Bleeker) inclusion in the polyculture of carps. *Bangladesh Journal* of Fisheries Research, 2, 15-22.
- Hasan, M.R., & Rina, C. (2009). Use of algae and aquatic macrophytes as feed in small-scale aquaculture: a review. FAO, Fisheries and Aquaculture Technical Paper, No. 531. Rome, Italy.
- Henry-Silva, G.G., & Camargo, A.F.M. (2006). Efficiency of aquatic macrophytes to treat Nile tilapia pond effluents. *Scientia Agricola, 63,* 433-438.

https://doi.org/10.1590/S0103-90162006000500003

- Hidalgo, M.C., Sanz, A., Gallego, M.G., Suarez, M.D., & De la Higuera, M. (1993). Feeding of the European eel Anguilla anguilla. I. Influence of dietary carbohydrate level. Comparative Biochemistry and Physiology, 105(1), 165-169. https://doi.org/10.1016/0300-9629(93)90190-F
- Hossain, M.M., Khan, S., Sarkar, M.R.U. & Haque, M.M. (2005). Microalgal community structure in experimental carppangasiid catfish polyculnrre ponds. *Bangladesh Journal* of Fisheries Research, 9(2), 121-132.
- Hossain, M.M., Ali, M.L., Khan, S., Haque, M.M., & Shahjahan, M. (2020a). Use of Asian water grass as feed of grass carp. Aquaculture Report, 18, 1-7.

https://doi.org/10.1016/j.aqrep.2020.100434

Hossain, M.M., Rahman, M.H., Ali, M.L., Khan, S., Haque, M.M., & Shahjahan, M. (2020b). Development of a lowcost polyculture system utilizing *Hygroryza aristata* floating grass in the coastal wetlands of Bangladesh. *Aquculture*, 527, 1-9.

https://doi.org/10.1016/j.aquaculture.2020.735430

- Hossain, M.M., Rahman, M.H., Khan, S., & Shahjahan, M. (2021). Potentialities of the Asian watergrass (*Hygroryza* aristata) as feed in aquaculture. Sustainability, 13, 1-14. https://doi.org/10.3390/su13126559
- Hussain, M.G., Akteruzzaman, M., Kohinoor, A.H.M., & Shah, K.A. (1989). Semi intensive culture of silver barb. *Journal* of Fisheries, 12, 32-38.
- Ibrahim, E.M. (2011). Effect of different feeding rates on growth performance and some biochemical traits of common carp (*Cyprinus carpio*) and its economic efficiency. *Journal of the Arabian Aquaculture Society*, 6(1), 1-12.
- Islam, M.R. (2004). Where Land Meets the Sea: A profile of the coastal zone of Bangladesh, The University Press Ltd., Dhaka.
- Jena, J., Das, P.C., Mondal, S., & Das, R. (2007). Compatibility of silver barb *Puntius gonionotus* (Bleeker) with Indian major carps in a grow-out polyculture. *Aquaculture Research*, 38, 1061-1065.

https://doi.org/10.1111/j.1365-2109.2007.01768.x

Khan, M.N., Shahzad, K., Chatta, A., Sohail, M., Piria, M., & Treer, T. (2016). A review of introduction of common carp *Cyprinus carpio* in Pakistan: origin, purpose, impact and management. *Croatian Journal of Fisheries*, *74*, 71-80. https://doi.org/10.1515/cjf-2016-0016

- Kirkagac, M.U., & Demir, N. (2004). The effects of grass carp on aquatic plants, plankton and benthos in ponds. *Journal of Aquatic Plant Management*, *42*, 32-39.
- Kohinoor, A.H.M., Asaduzzaman, M., & Jahan, D.A. (1994). Culture of rajpunti, *Puntius gonionotus* in rice field. *Progressive Agriculture*, (2), 267-272.
- Li, D., & Dong, S. (2000). Summary of studies on closedpolyculture of penaeid shrimp with fishes and moluscans. Chin. *Journal of Oceanology and Limnology*, 18, 61-66. https://doi.org/10.1007/BF02842543
- Mamun, A.A., & Mahmud, A.I. (2014). Study on the growth performance and production of juvenile Indian major carps and their hybrids. *Journal of Fisheries and Aquatic Science*, *9*(3), 92-108.

https://doi.org/10.3923/jfas.2014.92.108

- Mbagwu, I.G., & Adeniji, H.A. (1988). The nutritional content of duckweed (*Lemna paucicostata* hegelm.) in the Kainji Lake area, Nigeria. *Aquatic Botany*, *29*(4), 357-366. https://doi.org/10.1016/0304-3770(88)90079-4
- Milstein, A. (1992). Ecological aspects of fish species interactions in polyculture ponds. *Hydrobiologia*, 231, 177–186. https://doi.org/10.1007/BF00018201
- Mollah, M.F.A., Moniruzzaman, M., & Rahman, M.M. (2011). Effects of stocking densities on growth and survival of Thai Sharpunti (*Barbonymus gonionotus*) in earthen ponds. *Journal of Bangladesh Agricultural University*, 9(2), 327-338.

http://dx.doi.org/10.3329/jbau.v9i2.11048

- Mondal, K., & Payra, P. (2015). A review on use of plant protein sources in diets for fish feed formulation. *Journal of International Academic Research for Multidisciplinary*, 3(5), 257-264.
- Moriaty, D.J.W. (1973). The physiology of digestion of bluegreen algae in cichlid fish, *Tilapia nilotica*. *Journal of Zoology*, *171*, 25-39. https://doi.org/10.1111/j.1469-7998.1973.tb07514.x
- Noman, M., Ashraf, M., Abbas, S., Ahmed, I., Naeem, M., & Rehman, M.H. (2011). Growth performance of common carp (*Cyprinus carpio*) in response to organic fertilizers and supplementary feed. *Greener Journal of Agricultural Science*, 1(2), 32-40.
- Ogello, F.O., Munguti, J.M., Sakakura, Y., & Hagiwara, A. (2014). Complete replacement of fish meal in the diet of Nile tilapia (*Oreochromis niloticus* L.) grow-out with alternative protein sources - A review. *International Journal of Advanced Research*, 2(8), 962-978.
- Olukayode, A.M., & Emmanuel, B.S. (2012). The potential of two vegetable-carried blood meals as protein sources in African catfish (*Clarias gariepinus* Burchell) juvenile diet. *Open Journal of Animal Science*, 2(1), 15 -18. https://doi.org/10.4236/ojas.2012.21003
- Parameswaran, S., Radhakrishnan, S., Selvaraj, C., & Bhuyan, B.R. (1971). Fish yield from Assam ponds kept under different experimental conditions. *Indian Journal of Fisheries*, 18(1-2), 67-83.
- Pillay, T.V.R. (2004). Aquaculture and the Environment. 2<sup>nd</sup> ed. Fishing News Books, an imprint of Blackwell Pub. Ltd., p. 196.
- Pipalova, I. (2006). A review of grass carp use for aquatic weed control and its impact on water bodies. *Journal of Aquatic Plant Management*, 44, 1-12.
- Pullin, R.S.V. (1988). The second international symposium on

tilapia in aquaculture. International Center for Living Aquatic Resources Management (ICLARM): Manila, Phillippines.

- Rahman, M.A., Hossain, M.K., Azad, M.A.K., Kamruzzaman, M., Rashid, H.A., Rahman, M.M., & Hasan, K.M.M. (2006). Culture potential of Thai sharpunti, *Barbodes gonionotus* (Bleeker) with major carps in seasonal ponds. *Pakistan Journal of Biological Science*, 9(10), 1891-1897. https://doi.org/10.3923/pjbs.2006.1891.1897
- Rahman, S., Shahin, M.A.A., Chisty, M.A.H., Rahman, M.M., Tareque, A.M.H.B., & Hasan, M.M. (2012). Growth performance of mirror carp (*Cyprinus carpio* var. *specularis*, Lacepède, 1803) fry fed with varying protein content feeds. *Our Nature*, 10, 17-23.
- Robinson, G., MacTavish, T., Savage, C., Caldwell, G.S., Jones, C.L.W., Probyn, T., Eyre, B.D., & Stead, S.M. (2018).
  Carbon amendment stimulates benthic nitrogen cycling during the bioremediation of particulate aquaculture waste. *Bio-geosciences*, *15*, 1863-1878. https://doi.org/10.5194/bg-15-1863-2018
- Rohmana, D., Surawidjaja, E.H., Sukenda, S., & Ekasari, J. (2015). Water quality and production performance of catfish–prawn co-culture with organic carbon source addition. *Aquaculture International, 23*, 267-276. https://doi.org/10.1007/s10499-014-9814-2
- Santiago, C.B., Aldaba, M.B., Reyes, O.S., & Laron, M.A. (1988). Response of Nile tilapia (*Oreochromis niloticus*) fry to diets containing *Azolla* meal. In: Pullin RSV, Bhukaswan T, Tonguthai K, Maclean JL. (eds). 2<sup>nd</sup> International Symposium on Tilapia in Aquaculture, ICLARM Conference Proceedings No. 15, Manila, Philippines, 377-382.
- Scheffer, M., & Jeppesen, E. (2007). Regime shifts in shallow lakes. *Ecosystems*, 10, 1-3.

https://doi.org/10.1007/s10021-006-9002-y

Sipauba-Tavares, L.H., Favero, E.G.P., & Braga, F.D.S. (2002). Utilization of macrophyte biofilter in effluent from aquaculture: I. Floating plant. *Brazilian Journal of Microbiology*, 62, 713-723.

https://doi.org/10.1590/s1519-69842002000400019

Smith, J.E. (2011). Algae, [in:] Simberloff D., Rejmanek M. (eds) Encyclopedia of biological invasions, University of California Press, Los Angeles, pp. 11-15.

- Srisuwantach, V. (1981). Induced breeding of Thai silver barb (*Puntius gonionotus*, Bleeker). SAFIS manual No. 10, Eng. Transl., South-East Fish. Dev. Center, Thailand.
- Sun, L., & Chen, H. (2014). Effects of water temperature and fish size on growth and bioenergetics of cobia (*Rachycentron canadum*). Aquaculture, 426-427, 172-180. https://doi.org/10.1016/j.aquaculture.2014.02.001
- Tacon, A.G.J., Hasan, M.R., & Metian, M. (2011.) Demand and supply of feed ingredients for farmed fish and crustaceans: trends and prospects. FAO (Food and Agriculture Organization) of the United Nations. *Fisheries and Aquaculture* Technical Paper no. 564. Rome.
- Temesgen, M., Getahun, A., Lemma, B., and Janssens, G. P. J. (2022). Food and Feeding Biology of Nile Tilapia (*Oreochromis niloticus*) in Lake Langeno, Ethiopia Mathewos. *Sustainability*, 14:1-7. https://doi.org/10.3390/su14020974.
- Thy, S., Borin, K., Vanvuth, T., Buntha, P., & Preston, T.R. (2008). Effect of water spinach and duckweed on fish growth performance in poly-culture ponds. *Livestock Research for Rural Development*, 20(1). http://www.lrrd.org/lrrd20/1/sant20016.htm
- Uddin, M.N., Rahman, M.S., & Shahjahan, M. (2007). Effects of duckweed (*Lemna minor*) as supplementary feed on monoculture of GIFT strain of tilapia (*Oreochromis niloticus*). *Progressive Agriculture*, *18*(2), 183-188.
- Wahab, M.A., Ahmed, Z.F., Islam, M.A., Haq, M.S., & Rahmatulllah, S.M. (1995). Effects of introduction of common carp, *Cyprinus carpio* (L.) on pond ecology and growth of fish in polyculture. *Aquaculture Research*, 26, 619-628.

https://doi.org/10.1111/j.1365-2109.1995.tb00953.x

- Wahab, M.A., Azim, M.E., Mahmud, A.A., Kahinoor, A.H.M., & Haque, M.M. (2001). Optimization of stocking density of Thai silver barb (*Barbodes gonionotus*, Bleeker) in the duckweed-fed four species polyculture system. *Bangladesh Journal of Fisheries Research*, 5(1), 13-21.
- Ward, D., & Newman, R.M. (2006). Fish predation on Eurasian water milfoil (*Myriophyllum spicatum*) herbivores and indirect effects on macrophytes. *Canadian Journal of Fisheries and Aquatic Sciences, 63*(5), 1049-1057. https://doi.org/10.1139/f06-010